

NCERT Solutions for 4th Class Environmental Studies Chapter 14-Basva's Farm

Class 4: Environmental Studies Chapter 14 solutions. Complete Class 4 Environmental Studies Chapter 14 Notes.

NCERT Solutions for 4th Class Environmental Studies Chapter 14-Basva's Farm

NCERT 4th Environmental Studies Chapter 14, class 4 Environmental Studies Chapter 14 solutions

PAGE NO. 113



Find Out

1. In Basva's area an implement called Khunti is used to loosen the soil. What is

this kind of implement called in your area? Find out.

Ans. In my area also such implement is called Khunti.

2. Find out from a farmer or some elders in your family what kinds of crops are grown in your area.

Ans. In my area crops of wheat, rice, maize, mustard, gram, vegetables, etc., are grown.

3. Basva helps his father in the field. Do you help the elders in your family in their work? What do you help with?

Ans. Yes, I help the elders in my family in their work. I help my mom to clean and arrange the house. I help my father while purchasing the essentials for our house.

4. Do you enjoy doing that work?

Ans. Yes, I like to do those jobs.

NCERT 4th Environmental Studies Chapter 14, class 4 Environmental Studies Chapter 14 solutions

PAGE NO. 116

Write answers in your notebook

1. Why is Basva not able to attend school for some days?

Ans. Basava is not able to attend school for some days because he needs to help his father in the field.

2. Are there any fields near your house? What is grown there?

Ans. Yes, there is a field near my house. Vegetables are grown in that field.

Basva's Farm



CindCareer

3. Basva's Appa takes the onions to the market in a truck. Think, how would fruits and vegetables be taken to another place, if there were no proper roads.


Ans. It would be difficult. In olden days people used to carry fruits and vegetable to such places by bullock carts, donkeys, boats, etc.

4. What kind of vehicles are used to carry fruits and vegetables?

Ans. Usually rikshaw, thela, tempo, tractor, trucks, etc are used to carry fruits and vegetables.

5. Draw a picture of one of these vehicles in your notebook.

Ans.



NCERT 4th Environmental Studies Chapter 14, class 4 Environmental Studies Chapter 14 solutions

PAGE NO. 117

Find Out and Write

1. Given here are pictures of some implements used by Basva's family. Write the names of the implements. Also write what these are called in your area? For what work are they used?

(a) Name (in this chapter)


Name in your area

Work



CindCareer

Ans.



Name (In this chapter)-Kurige

Name in your area-Kudaal

Work-ploughing

(b) Name (in this chapter)

Name in your area

Work

Ans.



Name (in this chapter) - Khunti

Name in your area - Khunti

Work – Digging






(c) Name (in this chapter)

Name in your area

Work

Ans.



Name (in this chapter)-Illige

Name in your area-Sickle

Work-Cutting vegetables

2. Many steps are needed to grow crops. Look at the pictures and mark them in the

correct order



CindCareer



Ans. The correct order is as follows:



3. Find out about something that is grown in your area. Also find out the steps that are the part of this work. Draw them in the right order.

Ans. In my area wheat, rice, vegetables, mustard etc. are grown.



@IndCareer

NCERT 4th Environmental Studies Chapter 14, class 4 Environmental Studies Chapter 14 solutions





@IndCareer

Chapterwise NCERT Solutions for Class 4 Environmental Studies :

- Chapter 1. Going to School
- Chapter 2. Ear to Ear
- Chapter 3. A Day with Nandu
- Chapter 4. The Story of Amrita
- <u>Chapter 5. Anita and the</u> <u>Honeybees</u>
- Chapter 6. Omana's Journey
- Chapter 7. From the Window
- <u>Chapter 8. Reaching</u>
 <u>Grandmother's House</u>
- Chapter 9. Changing Families
- Chapter 10. Hu Tu Tu, Hu Tu Tu
- <u>Chapter 11. The Valley of</u>
 <u>Flowers</u>
- Chapter 12. Changing Times
- Chapter 13. A River's Tale
- <u>Chapter 14. Basva's</u>
 <u>FarmChapter</u>

- <u>Chapter 15. From Market to</u>
 <u>Home</u>
- Chapter 16. A busy Month
- Chapter 17. Nandita in Mumbai
- <u>Chapter 18. Too Much Water,</u>
 <u>Too Little Water</u>
- <u>Chapter 19. Abdul in the</u>
 <u>Garden</u>
- Chapter 20. Eating Together
- Chapter 21. Food and Fun
- <u>Chapter 22. The World in my</u>
 <u>Home</u>
- Chapter 23. Pochampalli
- Chapter 24. Home and Abroad
- Chapter 25. Spicy Riddles
- <u>Chapter 26. Defence Officer:</u>
 <u>Wahida</u>
- <u>Chapter 27. Chuskit Goes to</u>
 <u>School</u>



IndCareer About NCERT

The National Council of Educational Research and Training is an autonomous organization of the Government of India which was established in 1961 as a literary, scientific, and charitable Society under the Societies Registration Act. The major objectives of NCERT and its constituent units are to: undertake, promote and coordinate research in areas related to school education; prepare and publish model textbooks, supplementary material, newsletters, journals and develop educational kits, multimedia digital materials, etc.Organise pre-service and in-service training of teachers; develop and disseminate innovative educational techniques and practices; collaborate and network with state educational departments, universities, NGOs and other educational institutions; act as a clearing house for ideas and information in matters related to school education; and act as a nodal agency for achieving the goals of Universalisation of Elementary Education. In addition to research, development, training, extension, publication and dissemination activities, NCERT is an implementation agency for bilateral cultural exchange programmes with other countries in the field of school education. Its headquarters are located at Sri Aurobindo Marg in New Delhi. Visit the Official NCERT website to learn more.

